HOUSE VIEWS

JUNE 2022



STRIKING THE RIGHT BALANCE

Bear markets. Risk aversion has been on the rise all year and the trend has gathered fresh impetus since end-February. Equity and fixed-income indices are sharply down. Interest rates are rising – with spreads now being demanded for riskier debt – and the dollar continues to strengthen across a broad front. Behind these trends, a number of factors are at work: (i) uncertainties over the war, which have eroded confidence and pushed up commodity prices, (ii) the deteriorating health situation in China and its impact on supply chains, and (iii) inflation that remains stubbornly high, leading markets to price in higher rates and worry about recession. Without a serious easing of geopolitical tensions, the global outlook will remain weakened and uncertain. That said, assuming tensions get no worse, the central economic scenario for developed economies remains one of ongoing stable or positive growth. Labour markets are still looking healthy. Company balance sheets are generally robust. And the post-Covid return to business as usual continues to buoy the economy. However, in this situation economic policy choices will remain crucial.

We are sticking with a prudent investment strategy. We retain our overall Neutral exposure to equity markets: risks remain high but, in many cases, seem already to be priced in. Meanwhile, high inflation will encourage further hikes to interest rates. That said, a portion of the upward rate cycle is now behind us, and we retain our slight Underweight to sovereign bond markets. Consistent with this, we have reduced our Underweight to investment-grade corporate debt, where companies sitting on solid balance sheets are starting to pay attractive yields. Lastly, we are maintaining our Overweights to hedge funds and gold, both still attractive alternatives in uncertain times.

In accordance with the applicable regulation, we inform the reader that this material is qualified as a marketing document. CA25/H1/21 Unless otherwise specified, all statistics and figures in this report were taken from Bloomberg and Macrobondon 05/20/2022.



OUR STRONGEST CONVICTIONS

Growth would remain positive despite high level of uncertainties

Our central scenario remains that of growing activity in developed markets over the year 2022. According to the regions, emerging economies will suffer from the Chinese slowdown and rising commodity prices.

Inflation would only gradually decline, prompting central banks to pursue policy normalisation

Inflation would have peaked in the United States, but its spread to different categories of goods and services as well as wages will slow down its decline. The Fed, as well as the main central banks, now have a clear priority in their fight against inflation. The ECB could also act faster to raise key interest rates in positive territory.

Financial markets already appear to incorporate much of the downside risks to business

Uncertainties continue to be high but already appear to be largely integrated into markets. We remain cautious in equity markets, with neutrality in the US and euro area markets and an underweight position in Japan and emerging markets.

Some of the upward movement in yields seems to have passed, prompting a slight overweight in all bond markets

After reducing our underexposure to sovereign bond markets, we are reducing our underexposure to the best-rated corporate debt markets. Interest rates are now attractive, with companies with generally healthy balance sheets.

Overweight to gold, hedge funds and dollar against other currencies

The current environment of high uncertainty is conducive to alternative assets and safe havens. Meanwhile, the dollar continues to appreciate, notably due to a rapid tightening of the Federal Reserve.



OUR ASSET ALLOCATION

The table below presents the latest conclusions of our Global Investment Committee (GIC)

			Summary house views					
			UW	Slight UW	N	Slight OW	ow	Variation since last GIC
EQUITY		GLOBAL EQUITY						
		United States						
		Euro area						
		United Kingdom						
		Japan Emerging						
		Emerging						
FIXED INCOME	SOVEREIGN	GLOBAL RATES						
		U.S. Treasuries						
		Bunds						
		Gilts						
		EM Govies (\$)						
	CORPORATE							
		U.S. IG						+
		U.S HY EMU IG						
		EMU HY						+
		U.K. IG						+
	ı							
FOREX		EURUSD						
		USDJPY						
		GBPUSD						
		EURCHF						
ALT.		Duant						
		Brent Gold						
		Hedge funds						
		rieuge iulius						

ECONOMIC OUTLOOK

Acceleration of the monetary tightening cycle



Despite a still uncertain economic outlook where the balance of risks is tilted toward a slowdown, central banks have decided to go in hard on inflation.

Activity has slowed sharply since the turn of the year. We now have economic activity figures for Q1 2022: +0.3% growth in the euro area, -1.4% in the United States, +0.8% in the United Kingdom, -1% in Japan (quarter-on-quarter). They confirm the economic slowdown in developed economies, a slowdown that is likely to intensify as the impact of the Ukraine war feeds through. In a classic economic cycle, the economic slowdown would automatically ease inflationary pressures by moderating global demand. This is not what we are seeing today. The strong inflationary trend, particularly in Europe, continues to be driven by supply-side disruption (commodities shock and slow renormalization of supply chains) in the face of which it will be some time before any effect from slowing demand can make itself felt. Meanwhile, bottlenecks are back, thanks to the Chinese lockdowns. Households, faced with the prospect of rising prices, have lost confidence, which has slumped to levels last seen near the start of the Covid crisis.

The outlook remains one of slowing economic activity mitigated by still solid fundamentals. While the start of 2022 saw consumer confidence fall and company order books shrink, final consumption and companies' trading volumes held up better than expected. This was thanks to a buoyant labour market and healthy growth accrued in 2021 as Covid lockdowns were lifted. Most Q1 results came in ahead of expectations and companies have so far mostly been able to mitigate or pass on rising production costs. Before the Ukraine war, households and companies also reported solid fundamentals in terms of savings and debt. These factors should prevent too sharp a slump in activity and head off any deep recession in the euro area.

Speeding up monetary tightening. Inflation may be nearing its peak – at least in the United States – but inflationary pressures will be with us for some time yet and inflation will remain high. The main central banks have looked at the situation and sped up their tightening of monetary policy. The next two rate hikes in the US are likely to be in half-point steps rather than the traditional quarter points. In the euro area, rates are set to rise sooner than initially thought, with the first hike coming in July. Markets expect euro area rates to move back into the black by year-end with a Fed funds rate of 2.75% in the United States.

For the time being, activity remains resilient in the face of continued high inflation Inflation **PMI** composite Index 70 8.22 40 30 20 0 -1 10 May Jul Sep Nov Jan Mar May Jul Sep Nov Jan Mar May Jul Sep Nov Jan Mar May May Jul Sep Nov Jan Mar May Jul Sep Nov Jan Mar May Jul Sep Nov Jan Mar May 2021 2019 2021 2019 2020 2020 United States — Euro area United States - Euro area

Past performance should not be seen as an indication of future performance. Investments may be subject to market fluctuations, and the price and value of investments and the income derived from them can go down as well as up. Your capital may be at risk, and you may not get back the amount you invest.

Sources: SGPB, Macrobond, BLS, Eurostat 04/2022



Sources: SGPB, Macrobond, IHS Markit 04/2022

FIXED INCOME

Reduction in underweight



Bond markets have stabilized. Central banks are expected to continue monetary tightening while growth prospects deteriorate. We are moving from Very Underweight to Underweight on IG Corporate Bonds to take advantage of carrying

Fixed income

United States. US sovereign yields held broadly stable over the month. The 10-year hovered between 2.90% and 3.10%. This relatively stable performance reflects the Federal Reserve's ongoing tightening against a backdrop of fears for global growth and a gradual easing of inflation. As expected, the Federal Reserve increased its policy rate by 50bp to 1%. It also signaled it will continue to hike rates in half-point steps in June and July and by 25bp in September, which will take it to the 2.25% it views as neutral. Looking past this guidance and given the uptrend in the most stubborn components of inflation, such as rents, the Fed will likely have to keep tightening beyond this, ending up at 3% in the first half of 2023, which would tip financial conditions into restrictive territory. This being the state of play, we remain Underweight sovereign debt. At 3%, we think part of the Treasuries correction is now behind us. Also, the environment continues to favour Treasuries as investors seek safe havens in a world still rife with uncertainty.

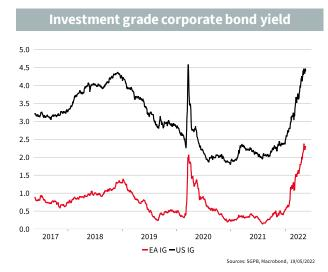
Euro area. In line with US yields, European sovereign yields held generally steady having corrected sharply in April. The 10-year Bund and OAT hovered around 1% and 1.5%, respectively. With inflation still on the rise and underlying inflation running above 3%, the ECB decided to tighten policy significantly sooner than previously planned. It will likely halt net asset purchases in June and is set to start raising rates in July, with the aim of exiting its negative-rate policy. This speeding up of policy tightening has had the effect of widening risk premiums on peripheral countries. Given its options for reinvesting its various asset purchase programmes, we think the ECB still has the dry powder to deal with such pressures. We therefore remain Underweight sovereign bonds. Much of the correction is already done, and downside risks to the scenario are mostly good for sovereign debt.

United Kingdom. We remain Underweight Gilts. The Bank of England should continue to tighten rates. Money markets are pricing in a base rate of 2.25% at year-end. Inflation touched 6.2% in April and the monetary authorities are forecasting stagflation for 2022-2023.

Credit

United States and Euro area. We are changing our recommendation on investment grade bonds from Strong Underweight to Underweight. Yields have shifted over recent weeks, making the carry on these assets attractive given the solid balance sheets of the issuing companies. We remain Underweight high-yield corporate bonds.

Emerging markets. We remain Underweight emerging market debt. Developed economies are tightening monetary policy, which usually sucks value out of EM assets. Also, further lockdowns in China and decoupling of the PBoC's monetary policy will put downward pressure on Chinese bond values.



Past performance should not be seen as an indication of future performance. Investments may be subject to market fluctuations, and the price and value of investments and the income derived from them can go down as well as up. Your capital may be at risk, and you may not get back the amount you invest.



EQUITIES

An overall neutral position



We are retaining our overall Neutral exposure to equities. Equities have been facing multiple headwinds since the start of the year. Many of these have, however, already been priced in by the market. Also, the outlook for revenue growth remains positive in a context of significant nominal growth.

United States. Equity markets corrected sharply over recent weeks as the Fed tightened policy and real rates turned positive. Tech stocks were hardest hit by the trend in rates, with the Nasdaq posting losses comparable to those seen in March 2020. While the Q1 earnings reported by companies (including those in the Nasdaq) mostly surprised on the upside, revenue risks are on the downside. For one thing, deteriorating households' confidence is likely to translate into softer consumption. For another, rising wages and production cost inflation are putting pressure on company margins. Nonetheless, recession now looks less likely – at least in 2022 – than markets originally feared. The labour market continues to boom, and the near-energy independence of the US economy means it can mitigate the commodities shock. Overall, we remain Neutral.

Euro area. Euro area equity markets continue to suffer from the war raging in neighboring Ukraine. Inflationary pressures are mainly coming via energy and food prices. Underlying inflation is lower than in the United States and salary rises much lower. Growth in Q1 2022 was broadly stagnant, as economies fighting their way back from Omicron were hit by the commodities shock. Consumer confidence fell back to the levels seen in March 2020, just as the ECB is bracing to speed up its monetary tightening calendar. A first policy rate rise is now expected in July 2022. In these circumstances, we reckon much of the correction to European equity indices has already happened. Also, the value on offer in equity markets is now looking attractive. Considering these multiples factors, we remain Neutral.

United Kingdom. The UK equity market is one of few developed countries to have performed well since the start of the year, thanks to its advantageous sector composition. On the other hand, the British economy itself is skirting recession, with household incomes especially hard hit. Overall, we remain Overweight, as the UK stock market is relatively independent of the country's economy.

Japan. The Japanese equity market, in contrast, is at the mercy of growth trends in wider Asia. Ongoing health clampdowns in China are likely to hurt earnings at the leading Japanese groups. Also, the correlation between a weak yen and improving company profits has weakened over recent years. We remain Underweight.

Emerging markets. Emerging market equities are currently being hard hit by the shutdown to activity in China. The brutal drop in the Chinese economy is also creating bottlenecks, raising fears of possible supply problems and fresh pressures on inflation, particularly for emerging economies. We therefore remain Underweight.



Past performance should not be seen as an indication of future performance. Investments may be subject to market fluctuations, and the price and value of investments and the income derived from them can go down as well as up. Your capital may be at risk, and you may not get back the amount you invest.



FX RATES

Still Overweight on the dollar



Strong geopolitical tensions and faster normalization by the Federal Reserve will keep the dollar high against major currencies.

Dollar index (DXY). With risks significantly on the rise, the dollar continues to make gains against main currencies. The Federal Reserve is tightening policy quicker than other big central banks in developed economies and the relatively robust pace of US economic growth combined with a persistence of geopolitical risks over coming weeks, should translate into continued support for the USD.

EUR/USD. We remain Overweight the dollar versus the euro, although it has probably already run up most of its rally. Ongoing geopolitical risks, mounting threats to European growth and the Fed's intensified pace of monetary policy tightening will continue to support the USD for the next few months.

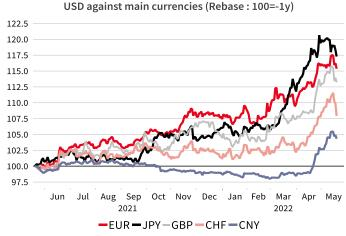
GBP/EUR. Sterling is largely unchanged versus the euro at EUR 1.19. We remain Neutral on the cross, as the gap between nominal rates in the two regions is likely to remain stable.

EUR/JPY. Downside pressures on the yen remain significant. The Bank of Japan left monetary policy unchanged, continuing to control the yield curve with underlying inflation still running at a negative -1.6% in April, resulting in a significant increase in JGB purchases over recent weeks. Given the discrepancy in monetary policy, we remain Underweight the euro/yen cross.

EUR/CHF. The Swiss franc is holding steady against the euro. While geopolitical risks look set to continue for months yet, the still negative Swiss interest rates and the SNB's interventions on currency markets should cap any gains by the CHF. We remain Neutral on the EUR/CHF.

EM. Emerging currencies remain on a downward trend. On the one hand, the extension of lockdowns in China have put Asian currencies as well as those of countries exporting mining products at a disadvantage. In addition, the Fed's accelerated tightening adds downward pressure to currencies like the TRY that are dependent on capital flows. The only exception to this downward trend is the BRL, which still benefits from positive real rates.

Strong appreciation of the US dollar against major currencies



Sources: SGPB, Macrobond, Macrobond 19/05/2022

Past performance should not be seen as an indication of future performance. Investments may be subject to market fluctuations, and the price and value of investments and the income derived from them can go down as well as up. Your capital may be at risk, and you may not get back the amount you invest.



ALTERNATIVES

An environment still favourable to alternative assets



Since the start of 2022, the economic backdrop of sustained inflation and uncertain growth prospects has been bad for traditional assets but good for alternative investments. We maintain our Overweights to gold and Hedge Funds. We remain Neutral on oil.

Commodities

Oil. Having briefly dipped below USD 100/bbl last month, oil is now trading at USD 110/bbl and looks set to stay high, albeit with plenty of volatility to come. Supply side, exporter countries are capping production and have no plans to raise it. Demand side, the Chinese lockdowns are having their effect. Against this, Europe's plan to cut off its supply from Russia by the end of the year is helping put upward pressure on prices. Overall, we remain Neutral on oil.

Gold. The gold price fell over the month to just above USD 1,800/ounce, back where it was before the Ukraine war. The trend is explained by strong gains in the dollar and rising fixed-income yields – both factors that make it less attractive to hold gold. However, at its current price, gold is looking tempting again, particularly compared to fiduciary currencies other than the dollar, which are losing purchasing power, and following the recent plunge in crypto assets. Crypto was sold, like gold, as offering some hedge against inflation. Obviously, though, gold remains the go-to safe-haven asset. As inflation and economic uncertainty look set to last some time yet, we are maintaining our Overweight.

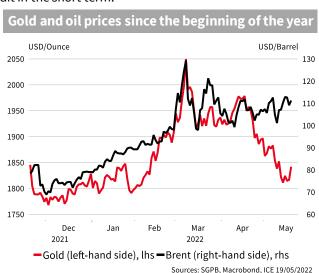
Hedge Funds

Long/Short Equity. Equity funds (L/S Market) are playing a particularly strong "performance protection" role as they are able to manage dispersion, particularly high in the current phase of sector rotation on equity markets.

Event Driven. Merger managers will continue to benefit from heavy M&A activity, led by companies that are cash-rich and/or eager to take advantage of still cheap credit in the short term.

Fixed Income Arbitrage. We remain cautious on funds taking positions in sovereign debt, given our scenario of a gradual rise in interest rates We prefer funds positioned on the credit side, which stand to profit from this market where conditions are particularly tight. Such funds also offer protection against rate widening.

Global Macro / CTA. Commodity Trading Advisors (CTAs) offer traditional protection against market volatility, which looks set to persist. As for Global Macro funds, managers will have to pick particularly carefully amid ongoing uncertainty about the economic recovery.



Past performance should not be seen as an indication of future performance. Investments may be subject to market fluctuations, and the price and value of investments and the income derived from them can go down as well as up. Your capital may be at risk, and you may not get back the amount you invest.



IMPORTANT INFORMATION – PLEASE READ

GENERAL INFORMATION

This document is a marketing communication issued by Société Générale Private Banking which is the business line of the Société Générale Group operating through its headquarters within Société Générale S.A. in France and its network (departments or separate legal entities (branches or subsidiaries), hereinafter the "Entities"), located on the various below-mentioned territories, acting under the brand name "Societe Generale Private Banking" and distributors of the present document.

In accordance with MiFID as implemented in France, this publication should be treated as a marketing communication providing general investment recommendations. This document has not been prepared in accordance with regulatory provisions designed to promote the independence of investment research and Societe Generale, as an investment services provider, is not subject to any prohibition on dealing in the products mentioned herein before the dissemination of this document.

Reading this document requires skills and expertise to understand the financial markets and the economic and financial information included. If it is not the case, please contact your private banker to no longer be a recipient of this document. Otherwise, we should consider that you have all the required skills to understand the document. In case you no longer wish to receive the document, please inform by written your private banker who will take all the necessary measures.

This material has been prepared solely for informational purposes and has no contractual value.

This material does not constitute an offer of purchase, sale, or subscription in any of the asset classes presented herein, nor a solicitation of such an offer, nor is it an offer to invest in asset classes. Nothing in this document should be construed as constituting investment advice or personal recommendation to any investor or its agent. Information contained herein is not intended to provide a basis on which to make an investment decision.

Any investment may have tax consequences and Société Générale Private Banking and its Entities do not provide tax advice. The level of taxation depends on individual circumstances and tax levels and bases may change. In addition, this document is not intended to provide accounting, tax or legal advice and should not be relied upon for accounting, tax or legal purposes. Independent advice should be sought where appropriate.

The accuracy, completeness or relevance of the information provided is not guaranteed although it has been drawn from sources believed to be reliable. The information and opinions expressed in this document were produced as at the date of writing and are subject to change without notice.

This material has not been prepared regarding specific investment objectives, financial situations, or the particular needs of any specific entity or person. Investors should make their own appraisal of the risks and should seek their own financial and legal advice regarding the appropriateness of investing in any asset classes or participating in any investment strategy.

The asset classes presented herein may be subject to restrictions regarding certain persons or in certain countries under national regulations applicable to said persons or in said countries. It is the responsibility of any person in possession of this document to inform themselves and to comply with the legal and regulatory provisions of the relevant jurisdiction. This document is not intended for distribution to any person or in any jurisdiction where such distribution would be restricted or illegal. In particular, it may not be distributed in the United States, nor may it be distributed, directly or indirectly, in the United States or to any US Person.

GENERAL RISKS

Some of the asset classes mentioned may present various risks, imply a potential loss of the entire amount invested or even an unlimited potential loss, and may therefore only be reserved for a certain category of investors, and/or only be suitable for wellinformed investors who are eligible for these asset classes. In addition, these asset classes must comply with the Societe Generale Group's Code of Tax Conduct.

The price and value of investments and the income derived from them may go down as well as up. Changes in inflation, interest rates and exchange rates may adversely affect the value, price and income of investments denominated in a currency other than that of the client. Any simulations and examples contained in this document are provided for illustrative purposes only. This information is subject to change because of market fluctuations, and the information and opinions contained herein may change. Société Générale Private Banking and its Entities do not undertake to update or amend this document and will not assume any liability in this regard.

This document is for information purposes only and investors should make their investment decisions without relying on this document. Société Générale Private Banking and its Entities shall not be liable for any direct or indirect loss arising from any use of this document or its contents. Société Générale Private Banking and its Entities do not make any warranty, express or implied, as to the accuracy or completeness of this information or as to the profitability or performance of any asset class, country, or market.

Past performance is not a reliable indicator of future results. The value of an investment is not guaranteed, and the valuation of investments may fluctuate.



IMPORTANT INFORMATION - PLEASE READ

Forecasts of future performance are based on assumptions which may not materialized. The scenarios presented are an estimate of future performance based on evidence from the past on how the value of this investment varies, and/or current market conditions and are not an exact indicator. What investors will get will vary depending on how the market performs and how long they keep the investment/product. Future performance is subject to taxation which depends on the personal situation of each investor and which may change in the future.

For a more complete definition and description of the risks, please refer to the prospectus of the product or other legal information document as the case may be (as applicable) before making any final investment decisions.

This document is confidential, intended exclusively for the person to whom it is addressed, and may not be communicated or made known to third parties (except for external advisers and provided that they themselves respect confidentiality), nor reproduced in whole or in part, without the prior written agreement of Société Générale Private Banking and its Entities.

CONFLICTS OF INTEREST

The Societe Generale Group maintains an effective administrative organization that takes all necessary measures to identify, control and manage conflicts of interest. To this end, Societe Generale Private Banking and its Entities have put in place a conflict of interest policy to prevent conflicts of interest, including information Chinese walls.

This document contains the views of SGPB teams. Société Générale trading desks may trade, or have traded, as principal on the basis of the expert(s) views and reports. In addition, SGPB teams receive compensation based, in part, on the quality and accuracy of their analysis, client feedback, revenues of their entity of the Société Générale group and competitive factors.

As a general matter, entities within the Société Générale group may make a market or act as a principal trader in securities referred to in this report and can provide banking services to the companies mentioned in that document, and to their subsidiary. Entities within the Société Générale group may from time-to-time deal in, profit from trading on, hold on a principal basis, or act as advisers or brokers or bankers in relation to securities, or derivatives thereof, or asset class(es) mentioned in this document.

Entities within the Société Générale group may be represented on the supervisory board or on the executive board of such persons, firms or entities.

Employees of the Société Générale group, or persons/entities connected to them, may from time to time have positions in or hold any of the investment products/ asset class(es) mentioned in this document.

Société Générale may acquire or liquidate from time-to-time positions in the securities and/or underlying assets (including derivatives thereof) referred to herein, if any, or in any other asset, and therefore any return to prospective investor(s) may directly or indirectly be affected.

Entities within the Société Générale group are under no obligation to disclose or consider this document when advising or dealing with or on behalf of customers.

In addition, Société Générale may issue other reports that are inconsistent with and reach different conclusions from the information presented in this report and is under no obligation to ensure that such other reports are brought to the attention of any recipient of this report.

Société Générale group maintains and operates effective organisational and administrative arrangements taking all reasonable steps to identify, monitor and manage conflicts of interest. Société Générale Private Banking and its Entities have put in place a management of conflicts of interest policy designed to prevent conflicts of interest giving rise to a material risk of damage to the interests of its clients. For further information, please refer to the management of conflicts of interest's policy, which was provided.

SPECIFIC INFORMATION PER JURISDICTION

France: Unless expressly stated otherwise, this document is published and distributed by Société Générale, a credit institution providing investment services authorised by and under the prudential supervision of the European Central Bank ("ECB") (located at ECB Tower, Sonnemannstraße 20, 60314 Frankfurt am Main, Germany) within the Single Supervisory Mechanism and supervised by the Autorité de Contrôle Prudentiel et de Résolution (located at 4, Place de Budapest, CS 92459, 75436 Paris Cedex 09) and the Autorité des Marchés Financiers ("AMF") (located at 17 Pl. de la Bourse, 75002 Paris). Societe Generale is also registered with the ORIAS as an insurance intermediary under the number 07 022 493 orias.fr.

Societe Generale is a French public limited company with a capital of EUR 1 046 405 540 as of February 1st, 2022, whose registered office is located at 29 boulevard Haussmann, 75009 Paris, and whose unique identification number is 552 120 222 R.C.S. Paris. Further details are available on request or at http://www.privatebanking.societegenerale.fr/



IMPORTANT INFORMATION – PLEASE READ

Luxembourg: This document is distributed in Luxembourg by Societe Generale Luxembourg, a credit institution which is authorized and regulated by the Commission de Surveillance du Secteur Financier ("CSSF") under the prudential supervision of the European Central Bank- ECB, and whose head office is located at 11, avenue Emile Reuter – L 2420 Luxembourg. Further details are available on request or can be found at https://www.societegenerale.lu/. No investment decision whatsoever may result from solely reading this document. Societe Generale Luxembourg accepts no responsibility for the accuracy or otherwise of information contained in this document. Societe Generale Luxembourg accepts no liability or otherwise in respect of actions taken by recipients on the basis of this document only and Societe Generale Luxembourg does not hold itself out as providing any advice, particularly in relation to investment services. The opinions, views and forecasts expressed in this document (including any attachments thereto) reflect the personal views of the author(s) and do not reflect the views of any other person or Societe Generale Luxembourg unless otherwise mentioned. Societe Generale Luxembourg has neither verified nor independently analyzed the information contained in this document. The Commission de Surveillance du Secteur Financier has neither verified nor independently analysed the information contained in this document.

Monaco: The present document is distributed in Monaco by Societe Generale Private Banking (Monaco) S.A.M., located 11 avenue de Grande Bretagne, 98000 Monaco, Principality of Monaco, governed by the 'Autorité de Contrôle Prudentiel et de Résolution' and the 'Commission de Contrôle des Activités Financières'. The financial products marketed in Monaco can be reserved for qualified investors in accordance with the Law No. 1339 of 07/09/2007 and Sovereign Ordinance No 1.285 of 10/09/2007. Further details are available upon request or on www.privatebanking.societegenerale.com.

Switzerland: This document is an advertising according to the Financial Services Act (FinSA). It is distributed in Switzerland by Societe Generale Private Banking (Suisse) SA ("SGPBS"), whose head office is located rue du Rhône 8, CH-1204 Geneva. SGPBS is a bank authorized by the Swiss Financial Market Supervisory Authority ("FINMA"). The collective investment schemes and structured products referred to in this document can only be offered in compliance with the Swiss Federal Act on Collective Investment Scheme (Collective Investment Schemes Act, CISA) dated 23 June 2006. Further details are available on request or can be found at www.privatebanking.societegenerale.com.

This document (i) does not offer an opinion or a recommendation on a specific company or security, or (ii) was prepared outside of Switzerland for "Private Banking" activities. Consequently, the Directives of the "Association Suisse des Banquiers" (ASB) on the independence of investment research do not apply to this document.

This document was not prepared by SGPBS. SGPBS has neither verified nor independently analyzed the information contained in this document. SGPBS accepts no responsibility for the accuracy or otherwise of information contained in this document. The opinions, views and forecasts expressed in this document reflect the personal views of the author(s) and SGPBS accepts no liability for it.

This document does not constitute a prospectus pursuant to articles 652a and 1156 of the "Code Suisse des obligations".

This document is not distributed by entities belonging to Kleinwort Hambros group operating through the brand name "Kleinwort Hambros" in the United Kingdom (SG Kleinwort Hambros Bank Limited), in Jersey and Guernesey (SG Kleinwort Hambros (CI) Limited) and in Gibraltar (SG Kleinwort Hambros Bank (Gibraltar) Limited). Consequently, the information and potential offers, activities and financial information contained in this document do not apply to these entities and may neither be authorized by these entities or adapted on these territories. Further information on the activities of the private banking entities of Société Générale located in the territories of the United Kingdom, the Channel Islands and Gibraltar, including additional legal and regulatory details can be found at: www.kleinworthambros.com."

© Copyright Societe Generale Group 2021. All rights reserved. Any unauthorised use, duplica-tion, redistribution or disclosure in whole or in part is prohibited without the prior consent of Societe Generale. The key symbols, Societe Generale, Societe Generale Private Banking and Kleinwort Hambros are registered trademarks of Societe Generale. All rights reserved.

