# **MONTHLY HOUSE VIEWS**

# November 2020



# Surf's Up

#### Macro

In the past few weeks, new COVID-19 cases have accelerated across much of Europe and the US, followed by rising hospitalisations and fatalities. Business confidence remains high in the States but has begun to slide recently in Continental Europe, particularly in the services sector. Many governments now look likely to implement lockdowns – perhaps on a short-term basis, to ease pressure on hospitals – and economies now face the risk of a double-dip recession. Asia looks set to remain the exception to the rule – Q3 GDP growth in China has accelerated to 4.9% year-on-year with no discernible sign of a second coronavirus wave.

#### **Central Banks**

The expected slowdown in growth is likely keep a cap on inflationary pressures across the globe. In the euro zone for example, core inflation – i.e., ex food and energy – has only risen 0.2% in the last twelve months. Central banks stand ready to ease policy further to mitigate the fallout from the pandemic, but we do not expect the Federal Reserve (Fed) and European Central Bank (ECB) to move until their December meetings. In all likelihood, the easing will come in the form of enhanced and extended asset purchase programmes – of government and high-quality corporate bonds – to ensure that borrowing costs remain under control.

#### Markets

Subdued inflation and central bank buying are likely to keep most sovereign yields low, that is to say in negative territory after inflation, although emerging market government debt does offer attractive additional yield (or "carry"). Investment grade corporate bonds (IG) pay a sufficient yield premium (or "spread") to offer positive real yields but caution should be exercised with more speculative high yield bonds (HY) where sluggish growth is likely to impair credit quality. That leaves equities as our preferred asset class for the long term. However, near-term headwinds remain a source of risk and volatility.

#### **Bottom line**

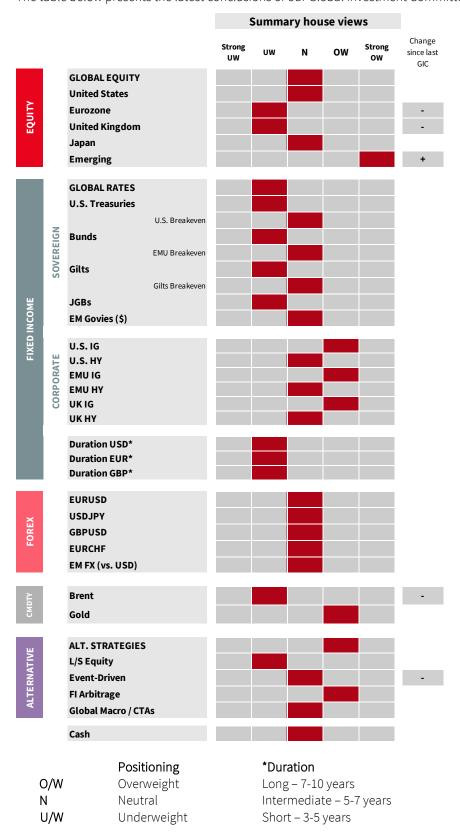
No change to our fixed income allocations where we continue to highlight the relative value in higher-quality corporate bonds compared with sovereigns in advanced economies. Within equity markets, we have further reduced exposure to Europe given the impending dip in activity and persistent uncertainties surrounding the future trade relations between the EU and the UK. On the other hand, Asia is emerging relatively unscathed from the pandemic and we expect China's growth engine to pull other regional economies it its wake – we have moved to a strong Overweight in emerging Asian equities. Regarding commodities, we have downgraded oil to Underweight and continue to prefer gold.

In accordance with the applicable regulation, we inform the reader that this material is qualified as a marketing document. CA159/H2/20



# **OUR ASSET ALLOCATION**

The table below presents the latest conclusions of our Global Investment Committee





EQUITIES	
United States	The recovery may slow in the fourth quarter as pandemic restriction measures have tightened recently. We remain Neutral.
Eurozone	The pandemic has taken a clear turn for the worse across the region leading to new restrictions which are likely to crimp growth for months ahead. We move from Neutral to Underweight.
UK	Despite the attractive valuation of UK companies, no major progress on the future trade agreement with the EU may continue to weigh on investors' confidence. We move Underweight.
Switzerland	Swiss equities have outperformed their regional peers year-to-date, in large part thanks to the defensive sector breakdown.
Japan	${\it Japan is well-placed to benefit from growth in China and earnings should bounce strongly next year. For now, we are Neutral.}$
Emerging (EM)	With the pandemic well under control and GDP growth picking up, we have moved to a strong Overweight in emerging Asia.

FIXED INCOME	
Sovereigns	Central banks should increase their asset purchase programmes over coming quarters, meaning that yields should remain historically low.
Duration*	We prefer shorter-dated bonds across markets.
Inflation-linked	Inflation should recover in the longer term. We maintain our Neutral view.
Investment Grade	High-quality corporate bonds do offer positive yields both in nominal and real terms. We remain Overweight.
High Yield	Given new restrictions on activity, default rates for riskier issuers may rise. We are Neutral.
Emerging debt (in € and \$)	Credit spreads still offer an attractive pick-up in yield and we remain Neutral.

CURRENCIES	
EUR/USD	We expect the euro to trade sideways against the dollar in the near term before resuming its rally next this year.
GBP/USD	We expect a limited-scope deal between the UK and the EU. However, any sterling strength on its announcement is likely to prove short-lived.
EUR/GBP	Both parties will take time to adapt to a less favourable trading regime. We are Neutral.
USD/JPY	Japan has weathered the COVID-19 storm much better than other advanced economies and stands to benefit from China's rapid recovery from recession.
EUR/CHF	October has seen a modest rise in the Swiss franc, up 0.8% as traders began to realise that approval for the NGEU fund would take time. However, we expect some modest further CHF weakness against the EUR.
Emerging	We think it is too early to turn positive as the pandemic continues to spread in several regions like Latin America and India.

ALTERNATIVES	
Hedge funds	Our preferred hedge fund strategies remain Merger Arbitrage, Long/Short Credit and Global Macro, especially discretionary and emerging market traders.
Gold	We expect Asian demand for gold jewellery to recover and we maintain our Overweight.
Oil	Given the impact of new COVID-19 restrictions on demand, we move Underweight oil.

Source: SGPB, 30/10/2020\* Duration: short = 3-5 years, medium = 5-7 years, long = 7-10 years
HY = High Yield bonds (higher return but greater risks), IG = Investment Grade bonds (higher quality but lower return)



## **ECONOMIC OUTLOOK**

# To lock down, or not to lock down

The US is the world's largest single economy, and home to well over half of global equity market capitalisation. Therefore, economic activity there acts as an anchor for growth elsewhere and sets the pace for asset price returns globally.

This pandemic-ravaged year may well be the most fascinating in its economic history - it certainly is record breaking. US GDP grew 7.4% in the third quarter, by far the strongest ever (the previous record was 3.9% in Q1 1950). Nonetheless, after falling 1.3% in Q1 and 9% in Q2, the economy remains 3.5% smaller than at the end of 2019. For comparison, GDP shrank 4% over the entire six-quarter Great Recession.

This reveals the US economy – and by extension the world – at a nuanced and delicately poised juncture. Effectively, the US is no longer in recession - indeed, according to headline GDP, it's experiencing a breath-taking surge. However, it is also still far below its pre-Coronavirus peak, with high underemployment and major dislocations. For example, US consumer spending on services in Q3 was an annualised \$660 billion lower than in late 2019, while spending on goods was up \$325 billion. Overall, spending remains about 3% percent below pre-pandemic levels. Of course, the real driving factor behind these enormous swings in the data remains the course of the ongoing COVID-19 pandemic. Unsurprisingly, there is a high degree of nuance here too. In the week ending October 28, there were on average 75,561 cases per day, the highest at any point in this crisis and a 41% surge from two weeks earlier. Yet, at the same time, the number of hospitalisations is 11 for every 100,000 Americans, well below the peak of 18 recorded in the Spring. Deaths, thankfully, remain lower still – the seven-day average to October 28 is 786 compared with highs of 2,232 in April.

The big question – and one which will determine the outcome for the economy - is if rising hospitalisations will lead to increased deaths. If the answer is "yes", we may well be headed for another full lockdown of the US economy, and a likely fall

Hospital occupancy increasing rapidly Hospital occupancy, per million inhabitants 500 400 300 200 100 0 Mar May Jul Sep Nov 2020 — United Kingdom — France United States Source: SGPB, Macrobond, 30/10/2020

back into recession. If the answer is "no", the economy will continue to recover, albeit slowly and unevenly with widely divergent outcomes for various sectors. There are some critical reasons for optimism. Reports suggest that death rates among hospitalised patients in New York have dropped from 25-30% in the Spring to 3-8% in recent months, and a similar trend has been observed across Europe. A combination of factors has contributed to the improved outcomes for hospital patients, chiefly the lessons learned by doctors during the first wave and the development of better treatment protocols using steroid drugs and non-drug interventions.

**Bottom line.** Our base case remains that we will see slow, uneven growth but no double-dip US recession as full lockdowns will not be repeated. Of course, if the hospital system looks like being overwhelmed and deaths start ticking up, full lockdowns for the US would be back on the cards and our view would prove too optimistic. Already many European countries - notably Germany and France - have instituted new lockdowns and we now expect a decline in GDP there in the fourth quarter.

On the other hand, we could also prove to be too conservative - every day, we get closer to an eventual vaccine which could be widely available as early as by Q2 2021. Even without one, China and much of East Asia appear to be in a "post-pandemic, new normal", demonstrating that there is a path towards strong economic growth even without a panacea.



## **FIXED INCOME**

# **IG Credit Remains the Sweet Spot**

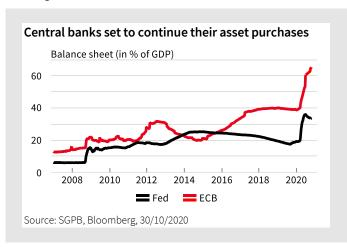
Government bonds remain unattractive, offering negligible or negative yields to investors. "Credit" markets – i.e., corporate or emerging market debt – offer more value but great selectivity is required. We maintain a preference for Investment Grade (IG) issuers over High Yield (HY).

The combination of muted inflation and active central bank buying are likely to keep sovereign bond yields at historically low levels. This will continue to encourage investors to seek higher returns in credit markets. Our preference remains for higherquality corporate bonds over High Yield. IG bonds offer positive yields after taking inflation into account and bear much less credit risk than lower-quality HY where many issuers run the risk of default.

### **Sovereigns**

US. In recent weeks, investors have speculated that a Biden presidency might mean a more inflationary policy mix, pushing 10-year Treasury yields up to around 0.85%. However, unemployment remains high and current levels of activity are well below potential, meaning that inflationary pressures should remain muted in coming quarters. The Fed should remain an active buyer of Treasuries – indeed, we expect its programmes will be increased by early next year - meaning that yields are unlikely to break much above recent highs for now.

Eurozone. Recent weakness in the region's equity markets linked to the worsening pandemic has seen government bond yields dip again, in particular among core issuers led by Germany. Periphery "spreads" (i.e., the difference in yields between 10-year German bunds and Italian, Spanish or Portuguese bonds) remain very tight, still boosted by the forthcoming Next Generation EU stimulus fund. However, with yields already at lows and spreads extremely tight, there is limited upside potential for euro zone sovereign bonds.



UK. In recent days, speculation has grown that the Bank of England (BoE) will increase the size of its asset purchase programme in November by GBP 100bn to GBP 845bn, almost double the pre-pandemic level. Negative interest rates appear unlikely for now, but the buying should help keep sovereign ("gilt") yields close to zero.

### Credit

**US.** Yields on IG corporate bonds have fallen below 2.0%, close to August's all-time low of 1.8%. Demand has been strong, given the attractive yield spread over Treasuries, and investors have been comforted by the Fed's Corporate Credit Facility asset purchases. Bond issuance has risen sharply to all-time highs – as borrowers rush to take advantage of low borrowing costs - but has been easily absorbed by the market. However, the downturn in the economy is likely to mean rising default risk for the riskier categories of HY debt - we still prefer IG credit.

Eurozone. Although solid, IG issuance in euros is well below last year's levels, in large part because financial borrowers have scaled back their borrowing requirements. On the other hand, the ECB has emerged as a substantial buyer of corporate credit in its various asset purchase programmes, helping keep IG credit spreads extremely tight. Like in the US, high-quality corporate bonds do offer positive yields - both in nominal terms and after inflation - and we remain overweight. Regarding HY, we continue to focus on better quality issuers where default risk is lower.

UK. With more BoE purchases mooted, IG credit in sterling should continue to attract buyers with spreads of around 130 basis points over gilts. However, the combined effect of pandemic restrictions and lingering uncertainty on the future UK/EU trade regime means we continue to prefer IG over HY.

#### **Emerging Market (EM) debt**

This year's crisis has not been kind to some EM borrowers -Argentina, Ecuador and Lebanon have defaulted while Turkey's credit default swaps (a measure of credit risk) have doubled so far this year. However, these appear to be idiosyncratic cases – in fact, EM credit spreads have shrunk dramatically from 8.75% in April to 3.5% at present. This still represents an attractive pick-up in yield - a rare commodity these days - and we continue to recommend a Neutral allocation.



# **EQUITIES**

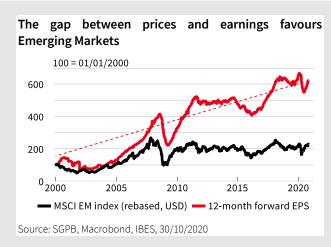
# **Reinforcing Asia**

With COVID-19 infections spiking and governments imposing new restrictions on activity, global equities came under selling pressure in late October. We expect a vigorous policy response from central banks and governments which should help limit downside for equity markets.

US. With over 50% of S&P 500 members having reported, Q3 earnings have surprised on the upside – almost 85% of reports so far have come in ahead of expectations. This being said, the fourth quarter is likely to see the recovery slow as pandemic control measures are reinforced. Moreover, a close-run contest for the White House could see legal challenges and recounts, exacerbating market volatility. Nevertheless, we do not expect a double-dip recession.

US equities are hardly cheap, trading at 22.7 times forecast earnings. Much of this year's positive performance has been generated by a small number of expensive mega-cap technology and internet stocks – the IT sector index is currently trading at an 80% premium compared to the last 10 years. Nonetheless, these companies are clearly well-positioned to thrive in today's challenging circumstances. We continue to offset exposure to tech with positions in more defensive, cheaper sectors like Healthcare and Utilities.

**Eurozone.** After keeping pace with US equities in the initial rebound from March's lows, euro zone stocks have resumed their underperformance. There have been fewer positive Q3 earnings surprises than in the States and reports have only outstripped expectations by 3.5%. Moreover, the pandemic has taken a clear turn for the worse across the region leading to new restrictions which are likely to crimp growth for months ahead. While we expect the ECB to ease again in December, limiting downside risks for regional equities, we see better opportunities elsewhere and have decided to make a temporary move Underweight.



Analysts continue to mark down earnings forecasts across the region, in particular in Energy and Real Estate, and upgrades are few and far between. In this context, we prefer to balance defensive plays like Consumer Staples, Healthcare and Utilities with the growth prospects in Technology.

**UK.** Yet another month has elapsed with no firm progress on the UK's future trade regime with the EU. We still expect a limited-scope deal before year end but there is little time left for companies to adjust. UK equities boast attractive valuations compared with other markets, but COVID-19 and Brexit headwinds lead us to move Underweight for now.

**Switzerland.** Swiss equities have outperformed their regional peers year-to-date, in large part thanks to the defensive sector breakdown which helped cushion the downside during March's sell-off. Corporate fundamentals remain robust – there has been no significant weakening in either return on equity or net profit margins - which should stand Swiss equities in good stead during bouts of volatility.

**Japan.** Tokyo has kept pace with global equities so far this year, demonstrating resilience during the selloffs in September and October. The country has coped well with the pandemic and the recession should be shallower than in other advanced economies. Japan is well-placed to benefit from growth in China, earnings should bounce strongly next year and the ratio of prices to cyclically-adjusted earnings remains close to multidecade lows.

**Emerging Markets.** EM equities have failed to rise above their 2007 highs in recent years while earnings have continued their upward trend (see chart). Moreover, analysts expect a strong 33% bounce in earnings in 2021 following a relatively shallow 9% decline this year. Most of this resilience comes from Asia, in particular from China, South Korea and Taiwan, the only three EM where earnings are expected to rise this year. With the pandemic well under control and GDP growth picking up, we have moved to a strong Overweight in emerging Asia.



### CURRENCIES

# Seeking safe havens for now

In the near term, renewed restrictions on activity across Europe are likely to heighten macro risks and market volatility, sparking safe-haven buying of US dollars. Longer term however, we expect dollar headwinds to prevail. A lasting rally in emerging market (EM) currencies should remain under pressure for now.

**Dollar Index.** After losing some 10% from March's highs to September's lows, the dollar index has traded sideways in a range as we expected. There have been periodic bouts of strength, mainly linked to risk aversion, but these have proved short-lived – the fundamental backdrop of zero rates, a flattened yield curve and enormous twin deficits does not represent a bullish environment for the US dollar. The worsening pandemic may attract safe-haven flows to the dollar for now, but we expect lower levels in 2021.

**EUR/USD.** The euro had a strong run higher against the dollar in July but has moved little since then. Part of the summer vigour can be linked to July's agreement by the European Union to launch the €750bn Next Generation EU (NGEU) recovery programme, a necessary building block towards fiscal solidarity which has soothed market concerns about euro zone breakup. In addition to the dollar headwinds mentioned above, the euro looks cheap, well below the OECD's 1.42 estimate of EUR/USD purchasing power parity.

**GBP/USD.** Trade negotiations with the EU have proved fraught and fruitless thus far, which has helped keep the pound low against the dollar. We believe that a limited-scope deal is the most likely outcome, one which would likely prompt a bounce in sterling. However, we would not expect such a relief rally to herald a lasting uptrend – UK businesses will take time to adapt to a less favourable trading regime with their largest export market.

The euro still looks undervalued against the dollar Exchange rate 1,4 1.0 0,8 1995 1998 2001 2004 2007 2010 2013 2016 2019 EUR/USD - Purchasing Power Parity index (PPP) Source: SGPB, Macrobond, OECD, 30/10/2020

**USD/JPY.** Over recent months, the yen has traded steadily higher against the dollar, getting ever-closer to its early-March highs of close to 102. The surprise illness and subsequent replacement of PM Abe by his chief cabinet secretary Yoshihide Suga failed to interrupt the strengthening trend. Japan has weathered the COVID-19 storm much better than other advanced economies and stands to benefit from China's rapid recovery from recession. More yen strength could lie ahead.

**EUR/CHF.** October has seen a modest rise in the Swiss franc, up 0.8% as traders began to realise that approval for the NGEU fund would take time. This has prompted a flurry of EUR purchases by the Swiss National Bank (SNB), even though EUR/CHF remains comfortable above the 1.05 level where recent interventions have been triggered. Looking ahead, we still expect modest franc weakness.

**EM currencies**. The JP Morgan index of emerging currencies remains slightly above April's all-time lows. The perceived probability of a Biden presidency has put pressure on currencies of countries which might face a harder line – like the Russian rouble – and Turkey's unorthodox monetary policies and depleted foreign exchange reserves have seen the lira plummet lower. There are bright spots – notably in Asia – but EM currencies are unlikely to stage a lasting rally for now.

**USD/CNY.** The renminbi has gained ground steadily against the US dollar since late May. The pandemic remains well under control and the economy has suffered less than its peers -China is the only major economy expected to see an increase in GDP this year. Moreover, expectations of a Biden presidency suggest a less unpredictable approach to relations with China, removing some of the downward pressure on the currency. Looking ahead however, the pace of renminbi appreciation may slow, now that the exchange rate is back in line with its 4vear average.



### **ALTERNATIVES**

# **Moving Underweight Oil**

Given the impact of new COVID-19 restrictions on demand, we move Underweight oil. We expect Asian demand for gold jewellery to recover and we maintain our Overweight. Our preferred hedge fund strategies remain Merger Arbitrage, Long/Short Credit and Global Macro, especially discretionary and emerging market traders.

#### **Commodities**

Oil

Crude oil prices have continued to weaken, with Brent dipping below \$40 per barrel in recent weeks. The latest wave of COVID-19 infections has led to new restrictions on activity, and mobility and travel are likely to remain depressed in months ahead. The International Energy Agency expects total global demand to fall faster this year than supply, down 8.4 m barrels per day (mb/d) versus -7.1 mb/d.

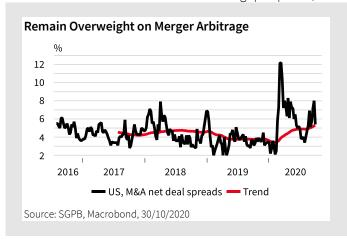
The current output cap set by OPEC and Russia is due to increase by 1.9 mb/d from January 1 and Libya – which is not bound by the agreement - is currently ramping up production, adding perhaps another 0.7-1.0 mb/d to 2021 supply. It would be difficult for the market to absorb these additional volumes and we expect the next OPEC/Russia meeting to agree to maintain output cuts.

All in all, oil inventories should continue to build again, keeping downward pressure on crude prices in the months to come and we move Underweight.

### Gold

Gold prices have continued their consolidation after reaching overbought all-time highs in early August at \$2,060 per ounce. Q3 mine output bounced after Q2's 10% fall but remains down 3% year-on year (YoY). In partial response, gold recycling activity recovered to reach the highest quarterly total since 2012.

However, demand for gold dropped 19% year-on-year in Q3 as COVID-19 severely disrupted the jewellery sector. With many retailers closed and celebrations like weddings postponed,



demand for jewellery was down 29% YoY, taking aggregate demand below 1,000 tonnes (t) in the first three quarters for the first time this century. Central banks also turned modest net sellers of gold in Q3 - on closer inspection however, it transpires that most of the sales were conducted by only two countries, Turkey and Uzbekistan. On the other hand, investment demand remained robust, up 21% YoY - buying of bars and coins jumped 49% to 222t while inflows to ETFs generated 273t of purchases, up 5% on Q3 2019.

We believe jewellery demand will recover as Asia emerges from COVID-19 restrictions and remain Overweight.

#### **Hedge funds**

### Long/Short (L/S) Equity

As expected, volatility has risen in the run-up to the US presidential election, driven also by the sharp rise in new COVID-19 infections. Moreover, dispersion in returns – which helps measure how differently stocks in a given market behave - has fallen sharply from recent highs, making life more difficult for Market Neutral managers. We remain Underweight.

#### **Event Driven**

We have further downgraded Special Situations funds to Underweight. These managers play idiosyncratic situations such as turnarounds and spinoffs and tend to run portfolios with relatively high sensitivity to moves in stock prices. We prefer Merger Arbitrage – a number of jumbo deals have been announced and deal spreads continue to widen, offering attractive arbitrage opportunities.

#### Fixed Income Arbitrage

L/S Credit Arbitrage continues to look attractive. The strategy offers attractive levels of potential returns – an advantage when yields are generally so low – and managers have proven adept in risk management, thanks in large part to their strong credit analysis, which helps reduce volatility in portfolio returns.

#### Global Macro / CTAs

The market remains challenging for trend-following managers (known as CTAs) - trends in both equities and bonds have proved prone to sharp reversals so far this year. There are better opportunities in Global Macro funds, where we like both the highly tactical approach of Discretionary managers and also funds focusing on the additional yield (or "carry") in EM currencies and debt.



## **IMPORTANT INFORMATION - PLEASE READ**

Societe Generale Private Banking is a division of the Societe Generale Group operating through its head office within Societe Generale S.A. and its network (subsidiaries, branches or departments of Societe Generale S.A.) located in the countries mentioned hereafter which use the "Societe Generale Private Banking" and "Kleinwort Hambros" brands, and which distribute this document.

### Subject of the document

This document has been prepared by experts of the Societe Generale Group, and more particularly of Societe Generale Private Banking division, to provide you with information relating to certain financial and economic data. The names and functions of the people who prepared this document are indicated on the first pages of the document.

This document is a marketing communication that has not been prepared in accordance with legal requirements designed to promote the independence of investment research and the investment service provider is not subject to any prohibition on dealing ahead of the dissemination of investment research.

In order to read and understand the financial and economic information included in this document, you will need to have knowledge and experience of financial markets. If this is not the case, please contact your advisor so that you no longer receive the document. Unless you do this, we shall consider that you have the necessary skills to understand this document.

Please note that this document only aims to provide simple information to help you in your investment or disinvestment decisions, and that it does not constitute a personalised recommendation. You remain responsible for any liabilities that arise. You remain responsible for the management of your assets, and you take your investment decisions freely. Moreover, the document may mention asset classes that are not authorised/marketed in certain countries, and/or which might be reserved for certain categories of investors. Therefore, should you wish to make an investment, as the case may be and according to the applicable laws, your advisor within the Societe Generale Private Banking entity of which you are a client will check your eligibility for this investment and whether it corresponds to your investment profile.

Should you not wish to receive this document, please inform your private banker in writing, and he/she will take the appropriate measures.

### Conflicts of interest

This document contains the views of Societe Generale Private Banking's experts. Societe Generale Private Banking trading desks may trade, or have traded, as principal on the basis of the expert(s) views and reports. In addition, Societe Generale Private Banking's experts receive compensation based, in part, on the quality and accuracy of their analysis, client feedback, revenues of their entity of the Societe Generale Group and competitive factors.

As a general matter, entities within the Societe Generale Group may make a market or act as a principal trader in securities referred to in this report and can provide banking services to the companies mentioned in that document, and to their subsidiary. Entities within the Societe Generale Group may from time to time deal in, profit from trading on, hold on a principal basis, or act advisers or brokers or bankers in relation to securities, or derivatives thereof, or asset class(es) mentioned in this document.

Entities within the Societe Generale Group may be represented on the supervisory board or on the executive board of such persons, firms or entities.

Employees of the Societe Generale Group, or persons/entities connected to them, may from time to time have positions in or hold any of the investment products/ asset class(es) mentioned in this document.

Entities within the Societe Generale Group may acquire orliquidate from time to time positions in the securities and/or underlying assets (including derivatives thereof) referred to herein, if any, or in any other asset, and therefore any return to prospective investor(s) may directly or indirectly be affected.

Entities within the Societe Generale Group are under no obligation to disclose or take into account this document when advising or dealing with or on behalf of customers.



In addition, Societe Generale Private Banking may issue other reports that are inconsistent with and reach different conclusions from the information presented in this report and are under no obligation to ensure that such other reports are brought to the attention of any recipient of this report.

Societe Generale Group maintains and operates effective organisational and administrative arrangements taking all reasonable steps to identify, monitor and manage conflicts of interest. To help the Societe Generale Private Banking Entities to do this, they have put in place a management of conflicts of interest policy designed to prevent conflicts of interest giving rise to a material risk of damage to the interests of Societe Generale Private Banking's clients. For further information, Societe Generale Private Banking's clients can refer to the management of conflicts of interests policy, which was provided to them by the Societe Generale Private Banking entity of which they are clients.

#### **General Warning**

This document, which is subject to modifications, is provided for information purposes only and has no legal value.

This material has been prepared for information purposes only and is not intended to provide investment advice nor any other investment service. The document does not constitute and under no circumstances should it be considered in whole or in part as an offer, a personal recommendation or advice from any of the Societe Generale Private Banking entities, regarding investment in the asset classes mentioned therein.

Some products and services might not be available in all Société Générale Private Banking entities. Their availability in your jurisdiction may be restricted depending on local laws and tax regulations. In addition, they have to comply with Societe Generale Group Tax Code of Conduct. You should be aware that the investment to which this material relates may involve numerous risks. The amount of risk may vary but can expose you to a significant risk of losing all of your capital, including a potential unlimited loss. Accordingly these products or services may be reserved only for a certain category of eligible investors such as those who are sophisticated and familiar with these types of investment and who understand the risks involved. Furthermore, accessing some of these products, services and solutions might be subject to other conditions, amongst which is eligibility. Your private banker is available to discuss these products, services and solutions with you and to check if they can respond to your needs and are suitable for your investor profile. Accordingly, before making an investment decision, a potential investor, as the case may be and according to the applicable laws, will be questioned by his or her advisor within the Societe Generale Private Banking entity, of which the investor is a client, regarding his eligibility for the envisaged investment, and the compatibility of this investment with his investment profile and objectives.

Before any investment, the potential investor should also consult his own independent financial, legal and tax advisers in order to obtain all the financial, legal and tax information which will allow him to appraise the characteristics and the risks of the envisaged investment and the pertinence of the strategies discussed in this document, as well as the tax treatment of the investment, in the light of his own circumstances.

Prior to any investment, a potential investor must be aware of, understand and sign the related contractual and informative information, including documentation relating to risks. The potential investor has to remember that he should not base any investment decision and/or instructions solely on the basis of this document. Any financial services and investments may have tax consequences and it is important to bear in mind that the Societe Generale Private Banking entities, do not provide tax advice. The level of taxation depends on individual circumstances and such levels and bases of taxation can change. In addition, this document is not intended to provide, and should not be relied on for, accounting, tax or legal purposes and independent advice should be sought where appropriate.

Investment in some of the asset classes described in this document may not be authorised in certain countries, or may be restricted to certain categories of investors. It is the responsibility of any person in possession of this document to be aware of and to observe all applicable laws and regulations of relevant jurisdictions. This document is not intended to be distributed to people or in jurisdictions where such distribution is restricted or illegal. It is not to be published or distributed in the United States of America and cannot be made available directly or indirectly in the United States of America or to any U.S. person.

The price and value of investments and the income derived from them can go down as well as up. Changes in inflation, interest rates and exchange rates may have adverse effects on the value, price and income of investments issued in a different currency from that of the client. The simulations and examples included in this document are provided for informational and illustration purposes alone. The present information may change with market fluctuations, and the information and views reflected in this document may change. The Societe Generale Private Banking entities disclaim any responsibility for the updating or revising of this document. The document's only aim is to offer information to investors, who will take their investment decisions without relying solely on this document. The



Societe Generale Private Banking entities disclaim all responsibility for direct or indirect losses related to any use of this document or its content. The Societe Generale Private Banking entities do not offer no implicit or explicit guarantees as to the accuracy or exhaustivity of the information or as to the profitability or performance of the asset classes, countries and markets concerned.

The historical data, information and opinions provided herein have been obtained from, or are based upon, external sources that the Societe Generale Private Banking entities believe to be reliable, but which have not been independently verified. The Societe Generale Private Banking entities shall not be liable for the accuracy, relevance or exhaustiveness of this information. Information about past performance is not a guide to future performance and may not be repeated. Investment value is not guaranteed and the value of investments may fluctuate. Estimates of future performance are based on assumptions that may not be realised.

This document is confidential. It is intended exclusively for the person to whom it is given, and may not be communicated or notified to any third party (with the exception of external advisors, on the condition they themselves respect this confidentiality undertaking). It may not be copied in whole or in part without the prior written consent of the relevant Societe Generale Private Banking entity.

### Specific warnings per jurisdiction

France: Unless otherwise expressly indicated, this document has been issued and distributed by Societe Generale, a French bank authorised and supervised by the Autorité de Contrôle Prudentiel et de Résolution, located at 4, Place de Budapest, CS 92459, 75436 Paris Cedex 09, under the prudential supervision of the European Central Bank ("ECB"), and under the control of the Autorité des Marchés Financiers ("AMF"). Societe Generale is also registered at ORIAS as an insurance intermediary under the number 07 022 493 orias.fr. Societe generale is a French Société Anonyme with its registered address at 29 boulevard Haussman, 75009 Paris, with a capital of EUR 1,066,714, 367.50 on 1st August 2019 and unique identification number 552 120 222 R.C.S. Paris. Further details are available on request or can be found at www. http://www.privatebanking.societegenerale.fr/.

Luxembourg: This document has been distributed in Luxembourg by Societe Generale Bank & Trust ("SGBT"), a credit institution which is authorised and regulated by the Commission de Surveillance du Secteur Financier ("CSSF") under the prudential supervision of the European Central Bank ("ECB"), and whose head office is located at 11 avenue Emile Reuter – L 2420 Luxembourg. Further details are available on request or can be found at www.sgbt.lu. No investment decision whatsoever may result from solely reading this document. SGBT accepts no responsibility for the accuracy or otherwise of information contained in this document. SGBT accepts no liability or otherwise in respect of actions taken by recipients on the basis of this document only and SGBT does not hold itself out as providing any advice, particularly in relation to investment services. The opinions, views and forecasts expressed in this document (including any attachments thereto) reflect the personal views of the author(s) and do not reflect the views of any other person or SGBT unless otherwise mentioned. SGBT has neither verified nor independently analysed the information contained in this document. The CSSF has neither verified nor analysed the information contained in this document.

Monaco: The present document has been distributed in Monaco by Société Générale Private Banking (Monaco) S.A.M., located 13, 15 Bd des Moulins, 98000 Monaco, Principality of Monaco, governed by the Autorité de Contrôle Prudentiel et de Résolution and the Commission de Contrôle des Activités Financières. The Financial products marketed in Monaco can be reserved for qualified investors in accordance with Law No. 1339 of 07/09/2007 and Sovereign Ordinance No 1.285 of 10/09/2007. Further details are available upon request or on www.privatebanking.societegenerale.mc.

Switzerland: This document has been communicated in Switzerland by Société Générale Private Banking (Suisse) SA («SGPBS»), whose head office is located at rue du Rhône 8,, CH-1204 Geneva. SGPBS is a bank authorized by the Swiss Financial Market Supervisory Authority ("FINMA"). Further details are available on request or can be found at www.privatebanking.societegenerale.ch.

This document (i) does not provide any opinion or recommendation about a company or a security, or (ii) has been prepared outside of Switzerland for the « Private banking ». Therefore, the Directives of the Swiss Bankers Association (SBA) on the Independence of Financial Research do not apply to this document.

This document has not been prepared by SGPBS. SGPBS has neither verified nor independently analyzed the information contained in this document. SGPBS accepts no responsibility for the accuracy or otherwise of information contained in this document. The opinions, views and forecasts expressed in this document reflect the personal views of the relevant author(s) and shall not engage SGPBS' liability.

This document is not a prospectus within the meaning of articles 652a and 1156 of the Swiss Code of Obligations.

This document is issued by the following companies in the Kleinwort Hambros Group under the brand name Kleinwort Hambros:

United Kingdom: SG Kleinwort Hambros Bank Limited is authorised by the Prudential Regulation Authority and regulated by the Financial Conduct Authority and the Prudential Regulation Authority. The firm reference number is 119250. The company is



incorporated in England and Wales company registration under number 964058 and its registered address is 5th Floor, 8 St James's Square, London, England, SW1Y 4JU.

Channel Islands: Kleinwort Hambros is the brand name of SG Kleinwort Hambros Bank (CI) Limited, which is regulated by the Jersey Financial Services Commission for banking, investment, money services and fund services business. The company is incorporated in Jersey under company registration number company registration 2693 and its registered address is PO Box 78, SG Hambros House, 18 Esplanade, St Helier, Jersey JE48PR.

SG Kleinwort Hambros Bank (CI) Limited – Guernsey Branch is regulated by the Guernsey Financial Services Commission for banking, investment and money services business. Its address is PO Box 6, Hambro House, St Julian's Avenue, St Peter Port, Guernsey, GY1 3AE. The company (including the branch) is also authorised and regulated by the UK Financial Conduct Authority in respect of UK regulated mortgage business and its firm reference number is 310344. The Company (including the branch) is not authorised or regulated by the UK Financial Conduct Authority for accepting UK bank deposits nor is it permitted to hold deposits in the UK.

Kleinwort Hambros is the brand name of SG Kleinwort Hambros Trust Company (CI) Limited, which is regulated by the Jersey Financial Services Commission in the conduct of trust company business and fund services business and by the Guernsey Financial Services Commission in the conduct of fiduciary services business. The company is incorporated in Jersey under company registration number 4345 and its registered address is SG Hambros House, PO BOX 197, 18 Esplanade, St Helier, Jersey, JE4 8RT. Its address in Guernsey is PO Box 86, Hambro House, St Julian's Avenue, St Peter Port, Guernsey, GY1 3ED.

This document has not been authorized or reviewed by the JFSC or FCA.

Gibraltar: SG Kleinwort Hambros Bank (Gibraltar) Limited is authorised and regulated by the Gibraltar Financial Services Commission for the conduct of banking, investment and insurance mediation business and its firm reference is 419436. The company is incorporated in Gibraltar under company registration number 01294 and its registered address is 32 Line Wall Road, Gibraltar.

Kleinwort Hambros is part of Societe Generale Private Banking, which is part of the wealth management arm of the Societe Generale Group. Societe Generale is a French Bank authorised in France by the Autorité de Contrôle Prudentiel et de Resolution, located at 4, Place de Budapest, CS 92459, 75436 Paris Cedex 09 and under the prudential supervision of the European Central Bank. It is also authorised by the Prudential Regulation Authority and regulated by the Financial Conduct Authority and the Prudential Regulation Authority.

Further information on the Kleinwort Hambros Group including additional legal and regulatory details can be found at: www.kleinworthambros.com

#### http://www.privatebanking.societegenerale.com

© Copyright Societe Generale Group 2019. All rights reserved. Any unauthorised use, duplication, redistribution or disclosure in whole or in part is prohibited without the prior consent of Societe Generale. The key symbols, Societe Generale, Societe Generale Private Banking and Kleinwort Hambros are registered trademarks of Societe Generale. All rights reserved.



### Societe Generale

SA Capital EUR 1,009,897,173.75 at 31 December 2018 Registered under Paris RCS N°552 120 222

## Societe Generale Private Banking

Tour Société Générale 17, Cours Valmy 75886 – Paris Cedex 18 France http://www.privatebanking.societegenerale.com



